CFLLC Performance Information

Provided for Children, Families, Lifelong Learning & Culture Select Committee

Version 1.2

Monday 14th December 2020



Children's Services Analysis Tool (ChAT) headlines 12th October 2020

	Contacts		С
	Contacts in the last 6 months	26,618	Т
			C
	Early Help / Common / Targeted Assessments		C
	Early Help in the last 6 months	833	C
	Referrals		
	Referrals in the last 6 months	5,733	C
σ		-,	Т
Page	Sector Constant		C
	Social Care Assessments		C
ő	Total assessments in the last 6 months	6,551	C
	Assessments completed in the last 6 months	5,122	
	Ongoing assessments	1,429	C
			C
	Section 47 enquiries and Initial Child Protection Conferences (IC	CPCS)	
	Section 47 enquiries in the last 6 months	1,753	
	ICPCs that started from an S47 in the last 6 months	483	
	Children in Need (CIN)		
	Total CIN in the last 6 months	9,892	
	CIN started in the last 6 months	5,275	
	CIN ceased in the last 6 months	4,331	
	Current children in need (snapshot)	5,561	

Child Protection Plans (CPP)

Total CPP in the last 6 months	1,174
CPP started in the last 6 months	466
CPP ceased in the last 6 months	384
Current children subject of a child protection plan (snapshot)	790

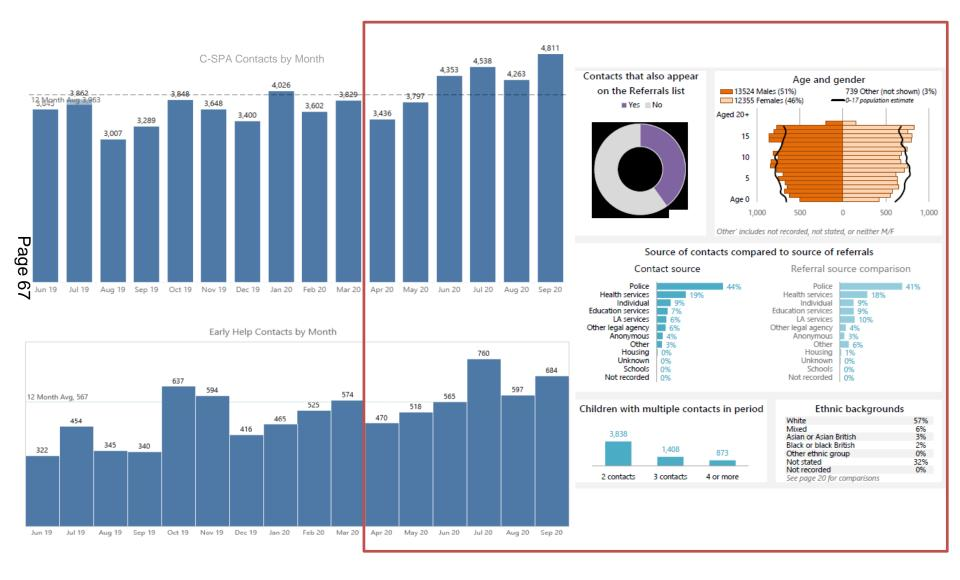
Children Looked After (CLA)

Total CLA in the last 6 months	1,184
CLA started in the last 6 months	193
CLA ceased in the last 6 months	179
Current children looked after (snapshot)	1,003

Care leavers

Care leavers currentl	y in receipt	t of leaving	care services	727
	,			

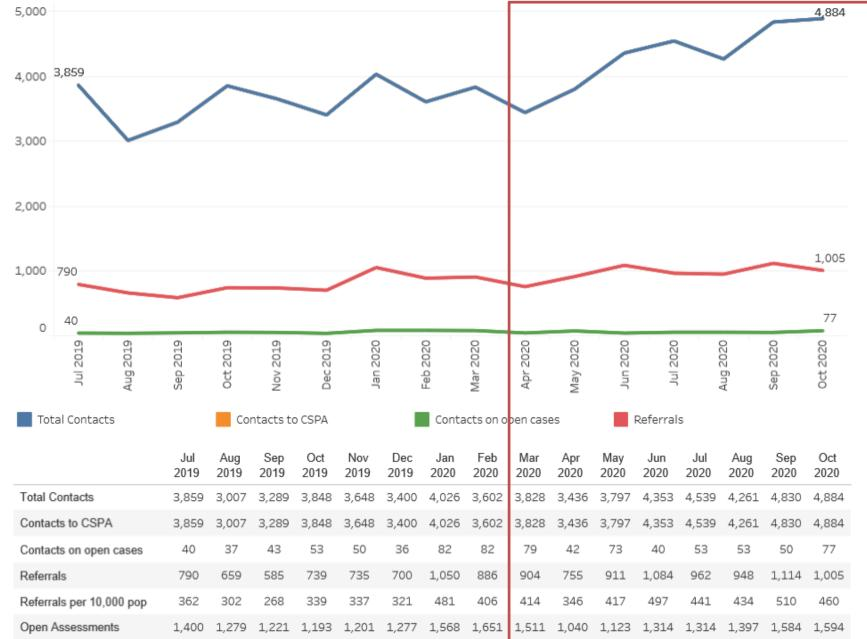
Contacts to the Children's Single Point of Access (C-SPA)



ANNEX 1

Page 68

Contacts & Referrals to Children's Services



4



Re-Referrals to Social Care

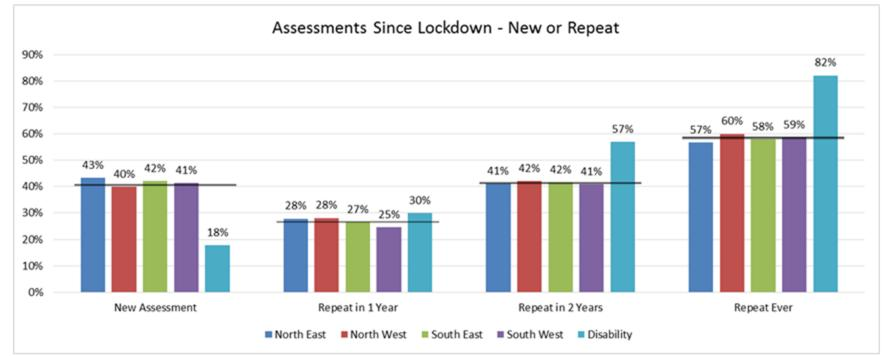


Repeat Social Care Assessment

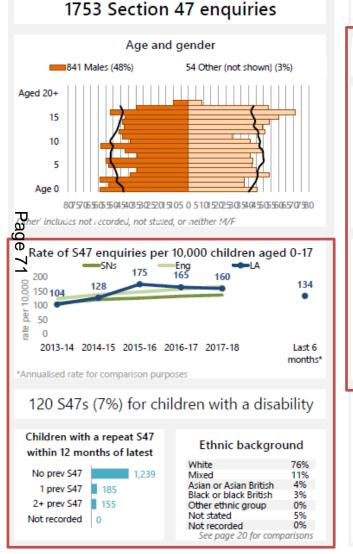
All assessments since Lockdown

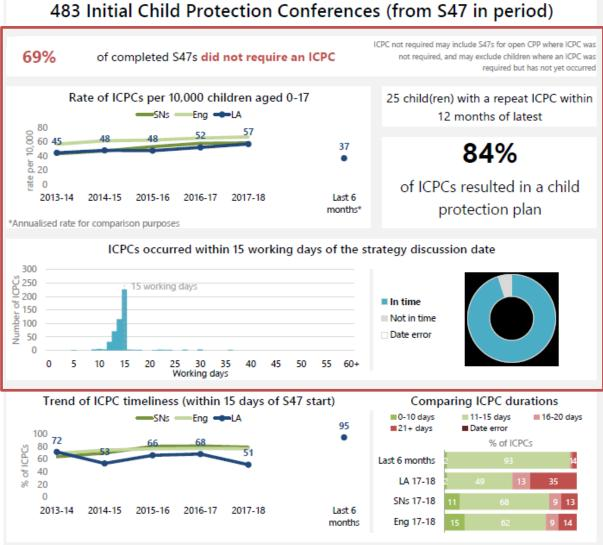
	Total Assessments	New Assessment	Repeat in 1 Year	Repeat in 2 Years	Repeat Ever	New Assessment	Repeat in 1 Year	Repeat in 2 Years	Repeat Ever
North East	1492	646	416	613	846	43%	28%	41%	57%
North West	1414	565	398	596	849	40%	28%	42%	60%
South East	1448	609	385	602	839	42%	27%	42%	58%
South West	890	368	219	364	522	41%	25%	41%	59%
Disability	174	31	52	99	143	18%	30%	57%	82%
Other	127	53	16	30	74	42%	13%	24%	58%
Total	5545	2272	1486	2304	3273	41%	27%	42%	59%



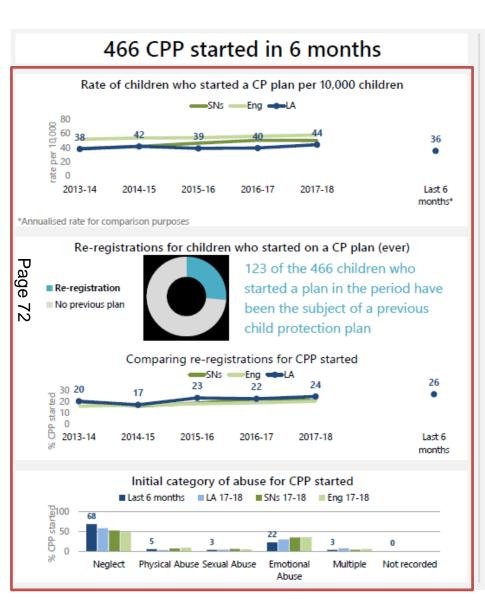


Children's Services Section 47 Enquiries and Initial CP Conferences





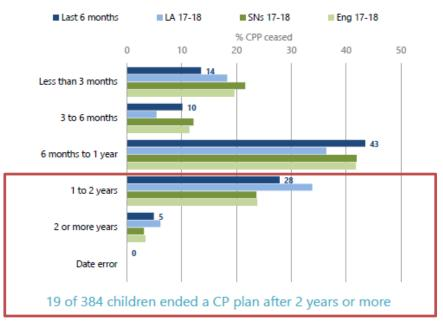
Children's Services Child Protection Plans



384 CPP ended in 6 months



*Annualised rate for comparison purposes



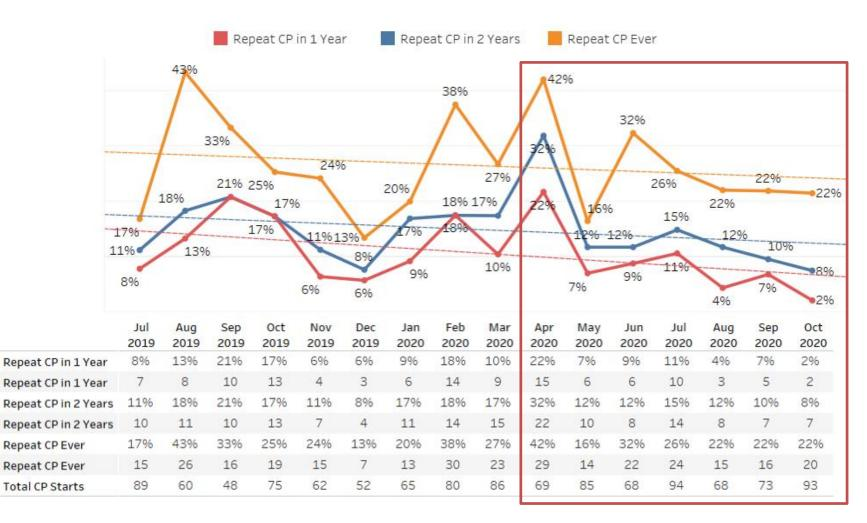
Comparing plan durations for CPP ended

Children's Services <u>Repeat</u> Child Protection Plans

Proportion of children subject of a child protection (CP) plans starting each month that are either:

- Repeat with in 2 years of a previous CP plan ending

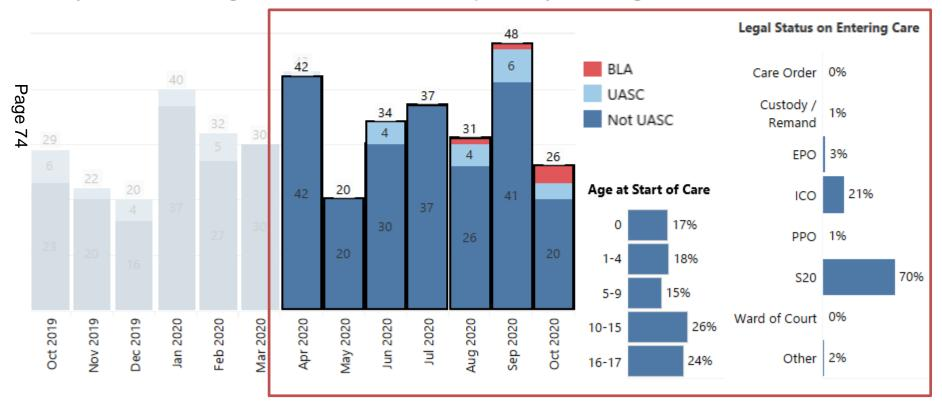
- Repeat CP plan ever



Newly Looked After Children - All Children

This report contains all children who have become looked after between 1 October 2019 and 31 October 2020. The list of children can be filtered by clicking on any individual month in the bar chart.

Acronyms: BLA = Becoming Looked After, UASC = Unaccompanied Asylum Seeking Child

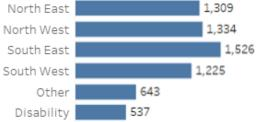




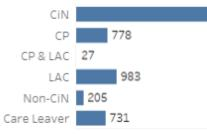
Caseload Lists

This report shows all active cases as at 05/11/2020.

Cases by Area (Click to filter)



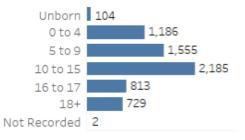
Cases by Type (Click to filter)



6,574 729 children 729

Cases by Age (Click to filter)

3,850



END